# ONR Annual Stakeholder Research

Report 2023





## Contents

- 3 Background and methodology
- 5 Executive summary
- 8 Knowledge and advocacy
- 12 ONR's performance
- 16 ONR's influence
- 20 Ways of working
- 24 Engagement
- 28 Information, advice and guidance
- 32 ONR's future
- 36 Conclusions and recommendations
- 38 Contact us

## Background

The Office for Nuclear Regulation (ONR) is responsible for regulating nuclear safety, security, safeguards and the transport of radioactive materials, across Great Britain.

ONR commissioned Savanta to undertake its Stakeholder Perceptions Research in 2023. The aim of this research is to:

- Measure the experience, attitudes and perceptions of ONR stakeholders, helping to track progress and provide guidance on what actions and strategies ONR should adopt
- Create a holistic understanding of stakeholders' views on key metrics and where to focus on for operational improvement and engagement
- Measure how perceptions stack up against ONR's strategic vision
- Understand stakeholder requirements and pinpoint what ONR could be doing more of / doing better to meet these
  needs
- Provide a benchmark view against other public bodies / regulators

## **Methodology: Quantitative**

ONR stakeholders were surveyed online between 13<sup>th</sup> February and 17<sup>th</sup> March 2023.

282 respondents took part from a database of 1,391 contacts, representing a response rate of 20%.

Comparisons at an overall level are made with the 2022 survey run by Savanta, and the 2021, 2019 and 2018 ONR stakeholder surveys previously conducted by YouGov. The 2022 survey was run between 31<sup>st</sup> January and 4<sup>th</sup> March 2022. The 2021 survey was conducted between 14<sup>th</sup> January and 4<sup>th</sup> February 2021. The 2019 survey was conducted between 23<sup>rd</sup> October and 22<sup>nd</sup> November 2019. The 2018 survey was conducted between 11<sup>th</sup> October and 9<sup>th</sup> November 2018.

Differences are highlighted between sub-groups where they are statistically significant (p<0.05). Although responses may appear to shift over time, due to different sample sizes these are often not significant enough to report on.

Percentages may not add up to 100% due to rounding. NET percentages are created by adding the two underlying numbers and dividing by the base total, not a sum of the percentages on the chart.

### Sample breakdown

Stakeholder group	Number of responses
Academics/Professional Institute/Trade Bodies	9
Government Depts/Agencies/Public Bodies	50
Industry (Req parties/supply chain/tech consultants/contractors/PBO)	6
Interested Groups/Individuals	12
International	6
Licensees/Authorised sites	181
Local	8
Other dutyholders (transport/SSAC)	11

Stakeholder rating	Number of responses
A	43
В	94
С	135
D	10

# **Executive summary**

## **Executive summary**

### **Knowledge and advocacy**

Stakeholder understanding of ONR's role and purpose is strong, with an indicative increase from 2022. The vast majority of stakeholders are also confident that ONR is delivering on its mission to protect society by securing safe nuclear operations.

### Performance

ONR is generally perceived as **robust, trustworthy** and as working **in the interests of the public**, but not particularly **responsive to change**. There are also issues among stakeholders with ONR's **consistency and proportionality**. 2023 has seen high scores achieved on **trust** and **fairness**, with perception that ONR is working in the **interests of the public** also increasing year on year since 2018.

### Influence

Most stakeholders say ONR has a **positive impact on public safety** and **nuclear security culture**, although ONR is **not particularly likely to be seen as agile or enabling innovation**. Similarly, most individual **licensees** also agree that ONR has a positive **influence on improving the safety and security culture in their organisation**.

### Ways of working

Stakeholder sentiment towards **ONR's ways of working** is **mixed**. Just under half of stakeholders agree ONR **avoids imposing unnecessary regulatory burdens**, but almost a third of stakeholders say they neither agree nor disagree. Similarly, two in five stakeholders agree ONR has **efficient ways of working**, but just over a third say they neither agree nor disagree.

## **Executive summary**

### Engagement

ONR is seen to do well at engaging with stakeholders and proactively seeking feedback from them, although a notable minority continue to see little or no engagement.

Stakeholder sentiment around ONR's engagement has **improved slightly this year**, with the proportion of stakeholders saying ONR **proactively seeks feedback** and engages with them about its **priorities and plans** the highest on record in 2023.

### Information, advice and guidance

**Over four in five** stakeholders say the **information**, **guidance and advice** provided by ONR is either to a great deal or to some extent: "clear", "accessible" or "consistent".

### **ONR's future**

Almost half of stakeholders are confident that ONR has the resources and capabilities to deliver its functions now, but confidence is lower for the future at just over a third. This also marks a drop in confidence in 2023 in comparison to 2022 both now (45% from 50%) and in the future (35% from 44%).



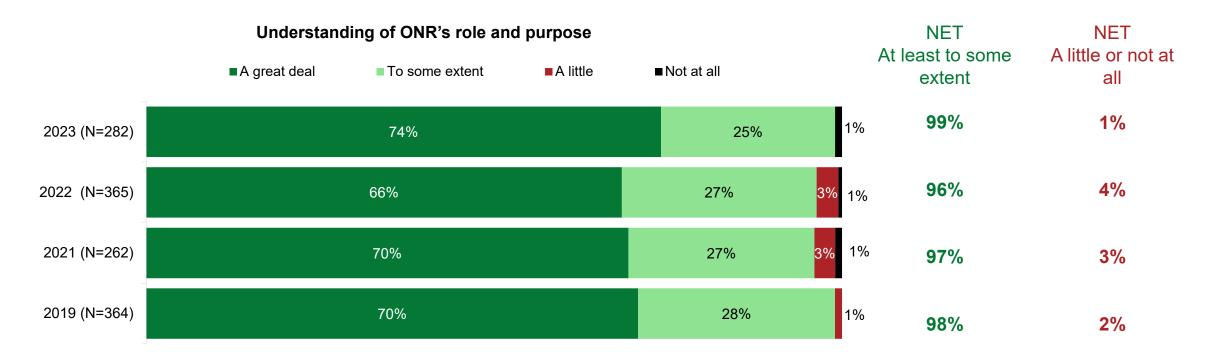
# **Knowledge and advocacy**

## Summary: Knowledge & Advocacy

- Stakeholder **understanding of ONR's role and purpose** has increased this year, with almost three quarters (74%) saying they understand it a great deal compared to seven in ten (70%) in 2022. Almost all stakeholders (99%) now say they understand this to at least some extent.
- Over nine in ten (91%) stakeholders are confident that ONR is delivering on its mission to protect society by securing safe nuclear operations.

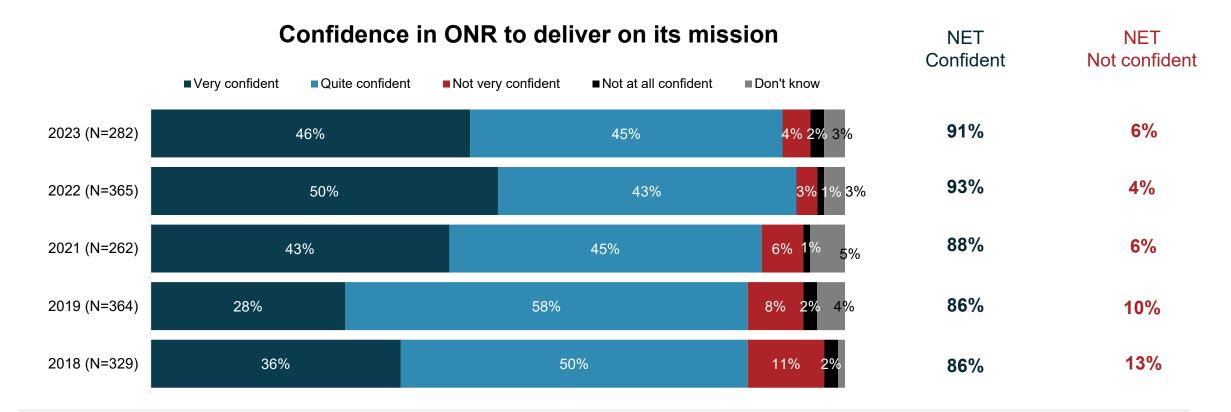


# Stakeholder understanding of ONR's role and purpose has remained steady over the last three years



Almost all (99%) stakeholders in 2023 say they understand ONR's role and purpose to at least some extent, a slight increase on 2019 (96%), 2021 (97%) and 2022 (98%). Almost a quarter (74%) say they understand it a great deal.

### Nine in ten stakeholders are confident that ONR is delivering on its mission to protect society by securing safe nuclear operations



Over nine in ten (91%) stakeholders say they are confident in ONR delivering on its mission to protect society by securing safe nuclear operations. This has plateaued after year-on-year increases up to 2022, though confidence remains at a high level.

11 Q17. ONR's mission is "To protect society by securing safe nuclear operations." How confident or not are you that ONR is delivering this? Base: All respondents (n=282)

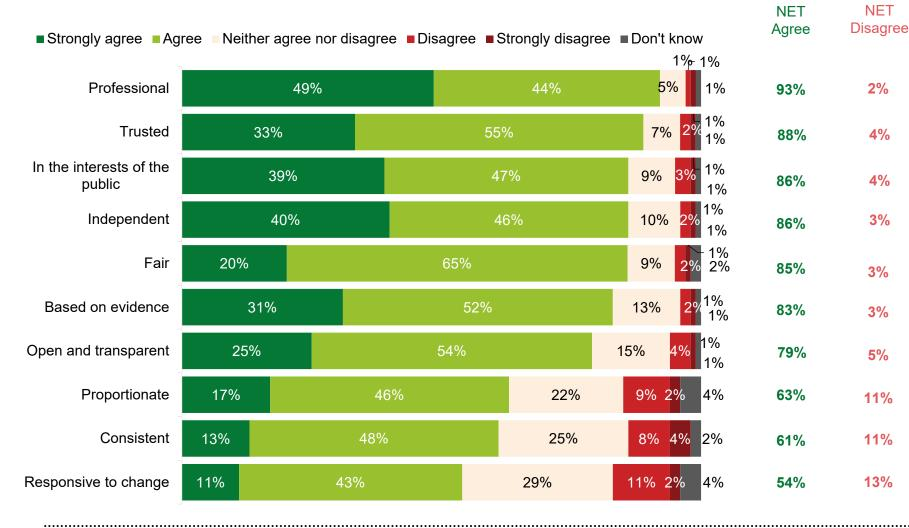
# **ONR's performance**

## **Summary: ONR's performance**

- ONR is generally seen as **robust and trustworthy**, but not particularly **responsive to change**. There are also issues among stakeholders with ONR's **consistency and proportionality**.
- Stakeholders are *most likely* to say ONR operates in a way that is **professional** (93%), **trusted** (88%) and **independent** (86%), as well as in the **interests of the public** (86%).
- Stakeholders are *least likely* to say that ONR is responsive to change (54%), as well as consistent (61%) and proportionate (63%).
- Over time, ONR's strengths in terms of how it operates have been consistently viewed as being professional, independent, in the interest of the public and trusted by stakeholders.
- This year has seen a high score on **trust** (88%) and **fairness** (85%), with work in the **interests of the public** increasing year on year since 2018 (82%-86%).

### Around nine in ten stakeholders agree that ONR is professional or trusted

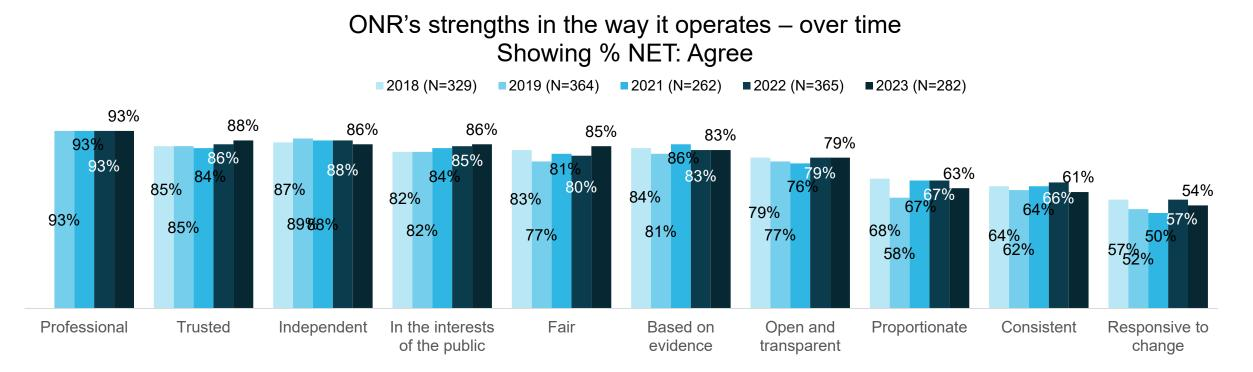
#### ONR's strengths in the way it operates



Around nine in ten stakeholders agree ONR operates in a way that is professional (93%) or trusted (88%), and just under nine in ten say ONR operates in the interests of the public (86%) or independently (86%). In contrast, over half (61%) agree ONR is responsive to change and one in ten (13%) disagree.

14 Q4. To what extent do you agree or disagree that ONR operates in a way that is... Base: All respondents (n=282)

# Levels of agreement around the ONR's strengths have generally not changed significantly over time



Over time, ONR's strengths in terms of how it operates have been consistently viewed as being professional, independent, in the interests of the public and trusted by stakeholders.

This year has seen a high score on trust (88%) and fairness (85%), with work in the interests of the public increasing year on year since 2018 (82%-86%).

15 Q4. To what extent do you agree or disagree that ONR operates in a way that is... Base: All respondents (n=282) (2018: n=329, 2019: n=262, 2022: n=365)

# **ONR's influence**

## **Summary: ONR's influence**

- Most stakeholders say ONR has a positive impact on public safety (85%), with around four in five saying ONR influences improvement in safety and security culture in the nuclear industry as a whole (82%).
- Stakeholders are *least likely* to say ONR **enables innovation across the nuclear industry** (35%) a fall of three percentage points from last year (38%).
- Stakeholders are also unlikely to say that ONR is agile in responding to external changes (41%) a fall of four percentage points from last year (45%). Around one in six stakeholders disagree with both these statements (16% and 15% respectively).



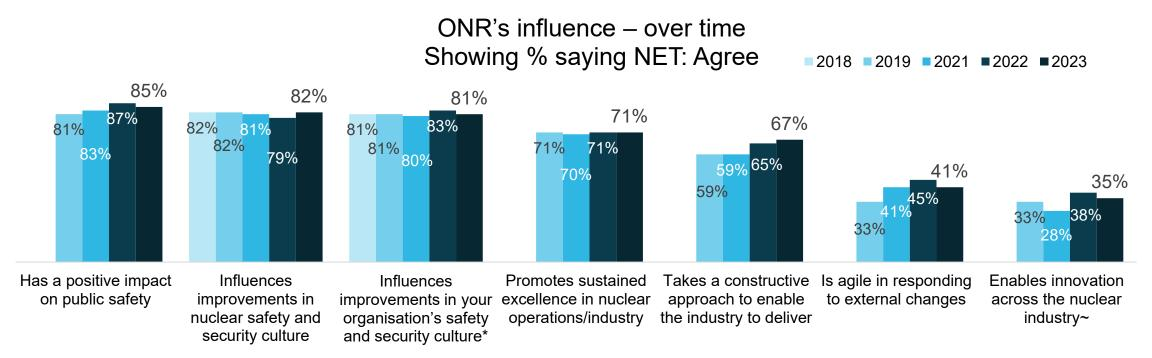
# Over four in five stakeholders agree ONR has a positive impact on public safety, while just over a third agree it enables innovation across the nuclear industry

#### NET NET Strongly agree Neither agree nor disagree Strongly disagree Don't know Agree Disagree Agree Disagree Has a positive impact on public safety 51% 2% 1% 85% 34% 11% 3% 6% Influences improvements in nuclear safety and security culture 27% 55% 9% 2% 5% 82% Influences improvements in your organisation's safety and 3% 4% 81% 29% 15% 1% 52% security culture\* Promotes sustained excellence in nuclear operations/industry 19% 52% 18% 5% 71% 6% Takes a constructive approach to enable the industry to 5% 3% 17% 50% 23% 67% 7% deliver Is agile in responding to external changes 6% 35% 39% 12% 3%5% 41% 15% Enables innovation across the nuclear industry 6% 29% 43% 13% 2% 7% 16% 35%

### ONR's influence

18 Q6. To what extent do you agree or disagree that ONR... Base: All answering (n=282) \*Base: All license holders and Other dutyholders answering (n=192)

### Agreement among stakeholders that ONR takes a constructive approach to enable to industry to deliver has increased year on year



There is a year-on-year increase in agreement that ONR takes a constructive approach to enable to industry to deliver (2019 59%, 2021 59%, 2022 65%, 2023 67%), while there has also been a slight increase in agreement that ONR influences improvements in nuclear safety and security culture since last year (2022 79%, 2023 82%). Agreement among stakeholders that ONR enables innovation across the nuclear industry has decreased from last year (2022 38%, 2023 35%).

However, agreement that ONR is agile in responding to external changes has decreased slightly since last year (2022 45%, 2023 41%).

Q6. To what extent do you agree or disagree that ONR... Base: All answering (n=282) (2018: n=329, 2019: n=262, 2022: n=365) \*Base: All license holders and Other dutyholders answering (n=192) ~Statement wording has changed over time and is only indicatively trackable

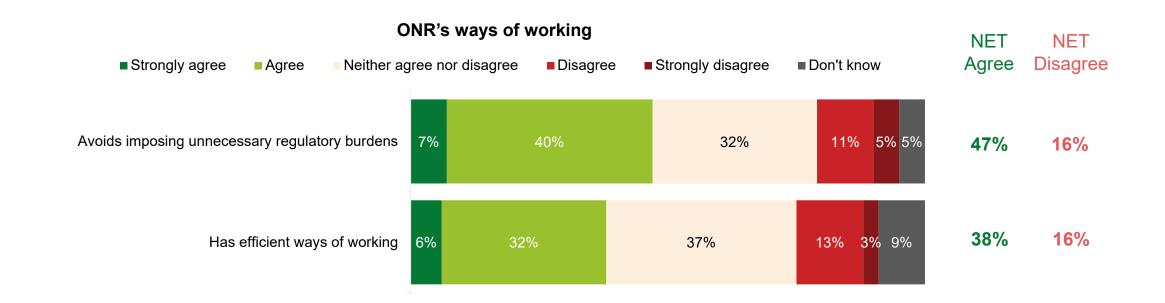
19

# Ways of working

## Summary: Ways of working

- Stakeholder sentiment on ONR's ways of working is mixed. Just under half (47%) of stakeholders agree ONR avoids imposing unnecessary regulatory burdens, but almost a third (32%) of stakeholders say they neither agree nor disagree.
- Similarly, two in five (38%) stakeholders agree ONR has **efficient ways of working**, but just over a third (37%) say they neither agree nor disagree.
- Whilst the role of any regulator is to ensure stakeholders are following stringent regulations, this suggests there may be an opportunity for ONR to convert ambivalence around its enforcement and efficiency into positivity.
- Stakeholder sentiment around whether ONR avoids imposing unnecessary regulatory burdens has remained steady over recent years, with just under half now in agreement (47%), a slight increase on 2022 (45%), but an overall decline from 52% in 2018.

# Just under half of stakeholders agree ONR avoids imposing unnecessary regulatory burdens, and two in five agree it has efficient ways of working



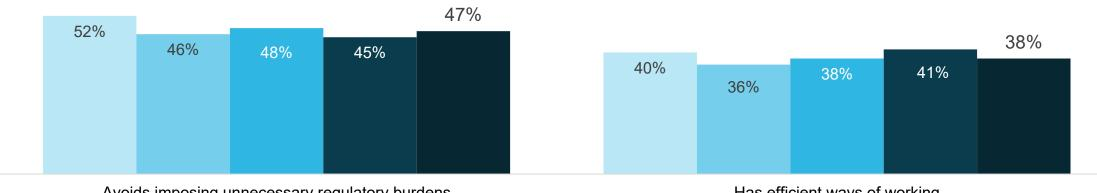
Just under half (47%) of stakeholders agree ONR avoids imposing unnecessary regulatory burdens, and one in six (16%) disagree. Almost a third (32%) of stakeholders say they neither agree nor disagree, and less than one in ten (5%) say they don't know.

Two in five (38%) stakeholders agree ONR has efficient ways of working, whereas one in six (16%) disagree. Just over a third (37%) say they neither agree nor disagree, and under one in ten (9%) say they don't know.

### Stakeholder sentiment around whether ONR has efficient ways of working has remained steady over recent years

ONR's ways of working - over time Showing % saying NET: Agree

2018 2019 2021 2022 2023



Avoids imposing unnecessary regulatory burdens

Has efficient ways of working

Savanta:

Stakeholder sentiment around whether ONR avoids imposing unnecessary regulatory burdens has remained steady over recent years, with just under half now in agreement (47%), a slight increase on 2022 (45%) but an overall decline from 52% in 2018.

Q14. To what extent do you agree or disagree that ONR ... Base: All respondents (n=282) (2018: n=329, 2019: n=262, 2022: n=365) 23

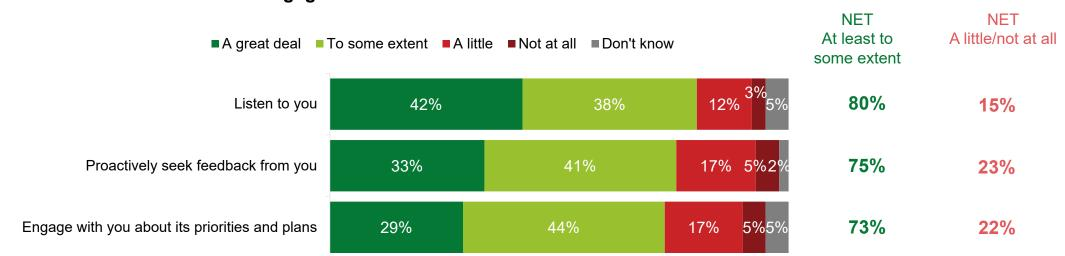


## Summary: Engagement

- ONR is seen to do well at engaging with stakeholders, with four in five (80%) stakeholders saying ONR listens to them at least to some extent, followed by three quarters (75%) who say ONR proactively seeks feedback from them. In turn, just under three quarters (73%) say ONR engages with them about its priorities and plans to at least some extent.
- Just under a quarter (22%) say ONR engages with them about its priorities and plans a little or not at all, with the same proportion (23%) saying that ONR proactively seeks feedback from them a little/not at all.
- Stakeholder sentiment around ONR's engagement has improved slightly in 2023, with the proportion of stakeholders saying ONR to at least some extent proactively seeks feedback from them, the highest on record (75%). The same is true for ONR's engagement with stakeholders about its priorities and plans (73%).



Four in five stakeholders say ONR listens to them to at least some extent, compared to three quarters who say ONR proactively seeks feedback from them

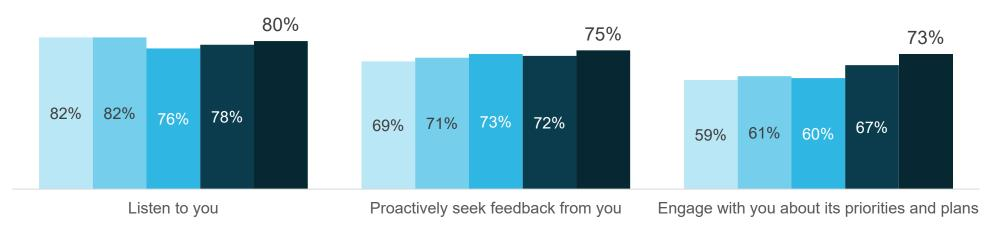


Engagement with stakeholders

Four in five (80%) stakeholders say ONR listens to them at least to some extent, followed by three quarters (75%) who say ONR proactively seeks feedback from them. While just under three quarters (73%) say ONR engages with them about its priorities and plans to at least some extent, just under a quarter (22%) say ONR engages with them about this a little or not at all. Just under a quarter (23%) also say that ONR proactively seeks feedback from them a little/not at all.

Perceptions of ONR's engagement are fairly consistent over the years, although stakeholders are now the most likely they have ever been to say ONR proactively seeks feedback or engages with them about its priorities and plans

> Engagement with stakeholders – over time Showing % NET: At least to some extent



■ 2018 ■ 2019 ■ 2021 ■ 2022 ■ 2023

Stakeholder sentiment around whether ONR listens to them has remained steady over recent years, with around four in five (78%-82%) saying they do to at least some extent. Since 2018, there has been an increase in the proportion of stakeholders saying ONR – to at least some extent – proactively seeks feedback from them (2023, 75%; 2018, 69%) and engages with them about its priorities and plans (2023, 73%; 2018, 59%).

# Information, guidance and advice

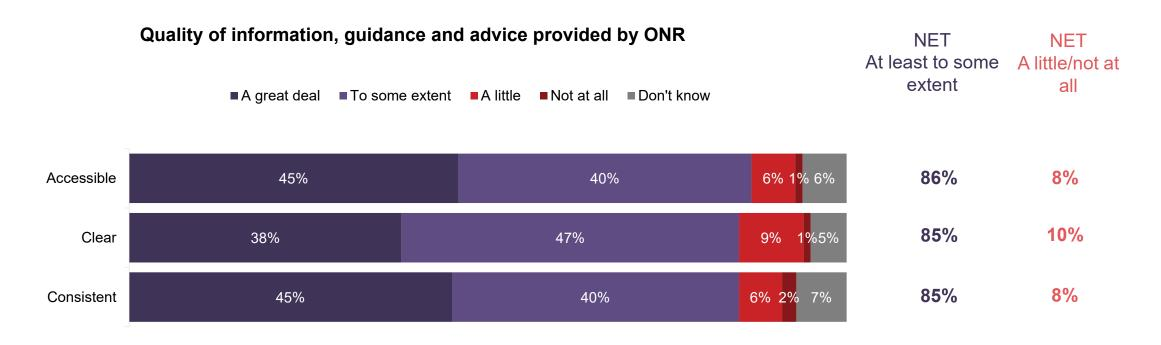


## Summary: Information, guidance and advice

- Over four in five stakeholders say the information, guidance and advice provided by ONR is at least to some extent clear (85%), accessible (86%) and consistent (85%).
- Stakeholder agreement that ONR's information, guidance and advice is to at least some extent accessible has increased slightly from last year (86% up from 82%), whilst agreement that ONR's information, guidance and advice is to at least some extent consistent has increased year-on-year since 2018 (85% up from 77%).



# Over four in five stakeholders think ONR's information, guidance and advice is clear, accessible or consistent

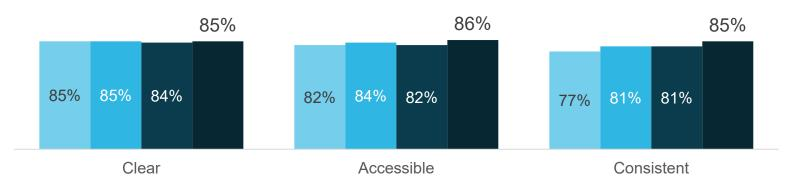


Over four in five stakeholders say the information, guidance and advice provided is at least to some extent clear (85%), accessible (86%) or consistent (85%).

30 Q10. And to what extent is the information, guidance and advice provided...? Base: All respondents 2022 (n=282)

# Agreement that ONR's information, guidance and advice is accessible and consistent to at least some extent has increased slightly from last year

Quality – over time Showing % saying NET: At least to some extent



■ 2019 ■ 2021 ■ 2022 ■ 2023

Stakeholder agreement that ONR's information, guidance and advice is to at least some extent **accessible** (86%) has increased slightly from last year (82%), whilst agreement that ONR's information, guidance and advice is to at least some extent **consistent** (85%) has increased year-on-year (up from 81%).

# **ONR's future**

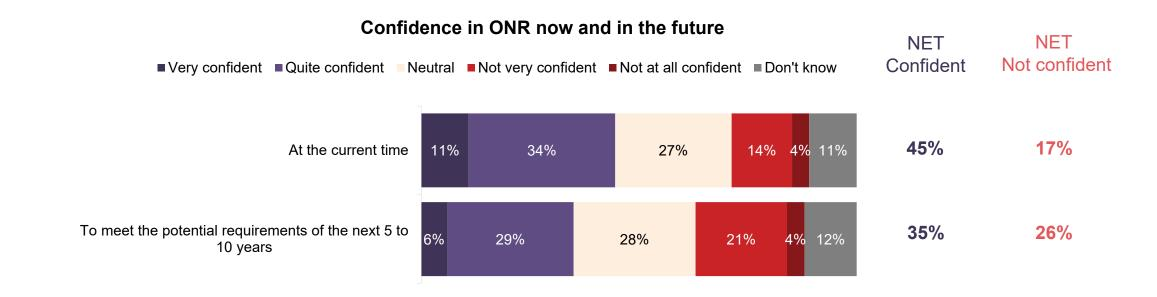


## **Summary: ONR's future**

- Just under half (45%) of stakeholders are confident that ONR has the resources and capabilities to deliver its functions **now**. Confidence is lower in the future; 35% are confident that ONR will meet the potential requirements of **the next 5 to 10 years**, while around a quarter say they are not confident (26% respectively).
- This also marks a drop in confidence in 2023 confidence that ONR has the resources and capabilities to deliver its functions at the current time has dropped in comparison to 2022 (45% down from 50%), as has confidence that ONR will meet the potential requirements of the next 5 to 10 years (35% down from 44%).



Just under half of stakeholders are confident ONR has the resources and capabilities to deliver its functions. This drops to almost a third who are confident for the potential requirements in the next 5 to 10 years

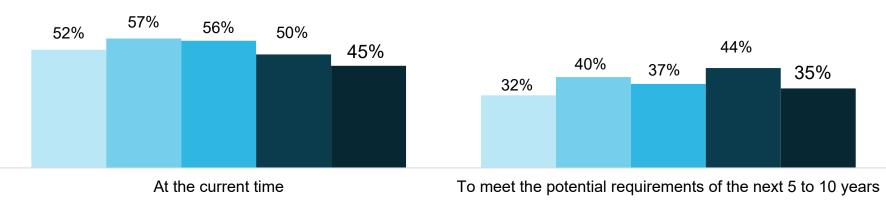


45% of respondents are confident that ONR at the current time has the resources and capabilities to deliver its functions, however there is less confidence over that ONR will be able to meet requirements of the next 5 to 10 years. More than a quarter of respondents (26%) are not confident ONR has the resources to meet requirements over the next 5-10 years, and another 28% are neutral, suggesting that there is some uncertainty about if ONR will continue to be able to meet the potential requirements.

<sup>34</sup> Q16. How confident or not are you that ONR has and will have the resources and capabilities to deliver its functions now and to meet the potential requirements of the next 5 to 10 years...? Base: All respondents (n=282)

Confidence that ONR has the resources and capabilities to deliver its functions at the current time has dropped in comparison to 2022 by five percentage points

### Confidence in ONR now and in the future – over time Showing % saying NET: Confident



### ■2018 ■2019 ■2021 ■2022 ■2023

Stakeholders are less confident that ONR has the resources and capabilities to deliver its functions at the current time continuing to fall from the peak in 2019. There has been a similar drop in the proportion of stakeholders saying they are confident ONR has the resources and capabilities to meet the potential requirements of the next 5 to 10 years, dropping nine percentage points since 2022.

Confidence that ONR has the resources and capabilities to meet the potential requirements of the next 5 to 10 years has also fallen since 2022 by nine percentage points to 35%. This is lower than any year since 2018 when under a third (32%) of stakeholders were confident.

Q16. How confident or not are you that ONR has and will have the resources and capabilities to deliver its functions now and to meet the potential requirements of the next 5 to 10 years...? Base: All respondents (n=282), (2018: n=329, 2019: n=262, 2022: n=365) \*2018 - How confident or not are you that ONR has the resources and capabilities to deliver **avanta:** functions?

# **Conclusions and recommendations**



## **ONR's overall performance continues to be strong**

ONR's role is **well-understood** among stakeholders, and the vast majority are confident in its ability to deliver on its mission to protect society by securing safe nuclear operations. ONR is seen as a **robust** organisation that fulfils its core remit well. This year has seen record scores on trustworthiness, fairness and belief it works in the public interest.

**Communications** are strong, and ONR's information, advice and guidance are perceived as clear, accessible and consistent.

Overall, ONR can continue to be assured of stakeholder confidence in its core remit, and there are no major gaps in ONR's fundamental operations in the eyes of stakeholders.

## Areas where ONR can improve in the future

### Engagement

Whilst engagement scores are high overall

including record scores on proactively
seeking feedback and engaging with
stakeholders in 2023 – a significant
minority say they receive little or no

engagement. These are more likely to be in

lower priority groups, suggesting
engagement could be more evenly spread
across all stakeholders.

## Agility, innovation and responsiveness to change

Many stakeholders continue to score ONR lower on innovation and responsiveness to change, as well as consistency and proportionality. A more dedicated focus on communicating innovation may benefit ONR in the long run, as well as clearer communication on the decisions it makes in its role as a regulator.

### **Confidence in ONR**

Confidence in ONR's ability to deliver its functions both now and in the future has seen a drop this year, particularly among licensees. Stakeholders may need more reassurance that ONR has both the resources and capabilities to carry out its core functions.

## **Contact us**

Email: hello@savanta.com

Tel: +44 (0) 20 7632 3434



.....